Bulletin of Environment, Pharmacology and Life Sciences Bull. Env. Pharmacol. Life Sci., Vol 5 [2] January 2016: 28-33 ©2015 Academy for Environment and Life Sciences, India Online ISSN 2277-1808 Journal's URL:http://www.bepls.com CODEN: BEPLAD Global Impact Factor 0.533 Universal Impact Factor 0.9804

ORIGINAL ARTICLE



Comparison of Ant (Hymenoptera: Formicidae) Diversity in Different Habitats of Machad Region of Thrissur

Nayana Paul¹, Presty John², Baaby Job ³ & P. Lakshmi Devi Menon⁴

 ^{1, 3, 4} Department of Zoology, Vimala College, Thrissur-680009
² Forest Entomology, Kerala Forest Research Institute, Peechi- 680653 E-mail- nayanapaulneelankavil@gmail.com

ABSTRACT

We studied the Formicidae diversity of Machad region of Thrissur. Five different habitats paddy, banana, rubber, coconut, vegetables garden (pea, ladies finger and brinjal) were selected. 25 species of Formicidae belonging to four subfamilies (Formicinae, Myrmicinae and Ponerinae) were collected. The distribution of species in the different subfamilies showed a dominance of Formicinae with 4 genus (15 species) followed by Myrmicinae with 5 genera (6 species), Ponerinae with 2 genera (3 species) and Pseudomyrmecinae with least species (1 species). The genus Camponotus (Mayr) was the most abundant genera with 12 species. Findings of this preliminary study indicated that much more detailed study should be conducted to investigate the diversity of ants of Macha region of Thrissur. Keywords: Formicidae, Diversity, Camponotus, Dominance.

Received 14.11.2015

Revised 21.12.2015

Accepted 27.12. 2015

INTRODUCTION

Ants are one of the most diverse group of insects with approximately 13,152 species [1]. They thrive in most ecosystems, and may form 15-25% of the terrestrial animal biomass [2]. Ants are important components of ecosystems not only because they constitute a great part of the animal biomass but also because they act as ecosystem engineers. Ant biodiversity is incredibly high and these organisms are highly responsive to human impact, which obviously reduces its richness. Most species of ants are omnivorous and they have very broad feeding habits. The greatest usefulness of ants lies in their power to hasten the decomposition of organic substances. In many part of the earth the ants are regarded as useful allies in destroying the insect pests of plantations. Ants occupy a unique position among all insects on account on their dominance. This can be seen in their higher degree of variability as exhibited in the great number of the species and varieties.

The first estimate of ant species richness and diversity of Indian forest provides the details of ant species diversity in some selected localities of Western Ghats in Southern India [3]. Fourteen species of ants were recorded Alagar hills Madurai, Tamilnadu [4]. A comparative study on the arboreal ant species richness in primary forest, secondary forest and pasture habitat of a tropical montane landscape records 21 species [5]. The relationships between biodiversity and predation, links between agriculture and conservation, patterns and mechanisms for ant diversity loss with agricultural intensification, importance of ants as control agents of pests and fungal diseases, and whether ant diversity may influence the functional role of ants as predators are addressed [6]. Abiotic factors such as litter temperature, humidity, litter depth, rainfall and slope of the terrain were found to influence abundance and elevational distribution of litter ants [7]. The loss of some ant species from small habitat fragment may have widespread effect in ecosystems because of their functional role as keystone mutualists [8].

The objective of this study was to provide the habitat of the species including plant association if any, to study the diversity of ants in Machad and to understand the role of ant diversity in soil functioning.

MATERIALS AND METHODS

The study was conducted in Machad, which is situated in Thrissur the Kerala state. (Latitude 10° 37' 42.9708", longitude 76° 14' 47.6226"). Ants were collected from the five different habitat between October 2014 to June 2015.

Sampling was carried out in five different ecosystems i.e, paddy, banana, rubber, coconut, vegetables garden (pea, ladies finger and brinjal). Different collection techniques i.e., all-out search method, hand collection, brush method, Baiting (oil baiting), pit fall trap, sweep netting was used to collect ants.

Genus level identification was carried out using the keys of [9]. A detailed taxonomic study was carried out based on the various keys [9, 10]. Species identification was carried out under Leica S8APO Stereo zoom microscope and with the help of the keys of Bingham [11] and other relevant literature.

Multi-focused montage images were produced using Leica S8APO Stereo microscope. Field photography was done using canon. Finally for both montage and non-montage images, unnecessary parts (unfocused appendage), surrounding or covering target objects were erased and cleaned up. The backgrounds, colour balance, contrast and sharpness were adjusted using Adobe photoshop CS3.

OBSERVATION AND RESULTS

The study focused on the diversity of Formicidae in different habitats of Machad region. Six different sites (Banana, Rubber, Brinjal, Pea, Ladies finger and Coconut) were selected. During the present study a total of a total of 25 species of Formicidae belonging to four subfamilies (Formicinae, Myrmicinae and Ponerinae) were collected from six different sites of Machad (They were provided in table 1).

Numbers of species collected from each garden were represented in Table 1. The detailed representations of the species were listed in Table: 2. Separate collection list of species from each sites were listed (Table 3-8).

Table 1: Number of species collected from selected sites			
Sites	Number of subfamily	Number of Genus	Number of Species
Banana	3	8	9
Rubber	4	5	10
Brinjal	2	3	3
Pea	2	4	5
Ladies finger	2	2	2
Coconut	3	8	14

Table: 2 List of identified species		
SL.No	Subfamily	Species
1	Formicinae	Camponotus augusticollis (Jerdon)
2	Formicinae	Camponotus compressus(Fabricius)
3	Formicinae	Camponotus mendax (Forel)
4	Formicinae	Camponotus mitis (Smith)
5	Formicinae	Camponotus parius (Emery)
6	Formicinae	Camponotus variegatus somnificus (Forel)
7	Formicinae	Camponotus sp.1
8	Formicinae	Camponotus sp.2
9	Formicinae	Camponotus sp.3
10	Formicinae	Camponotus sp.4
11	Formicinae	Camponotus sp.5
12	Formicinae	Camponotus sp.6
13	Formicinae	Anoplolepis gracilipes (Smith)
14	Formicinae	Oecophylla smaragdina (Fabricius)
15	Formicinae	Paratrechina longicornis Latreille
16	Myrmicinae	Pheidologeton diversus(Jerdon)
17	Myrmicinae	Pheidologeton affinis (Jerdon)
18	Myrmicinae	Pheidole sharpi (Forel)
19	Myrmicinae	Crematogaster sp.
20	Myrmicinae	Myrmicaria brunnea (Saunders)
21	Myrmicinae	Solenopsis geminata (Fabricius)
22	Pseudomyrmecinae	Tetraponera allaborans (Walker)
23	Ponerinae	Odontomachus haematodus (Linnaeus)
24	Ponerinae	Diacamma ceylonese (Emery)
25	Ponerinae	Diacamma scalpratum(Smith)

Table: 3 L	Table: 3 List of identified specimens from Banana		
SL.No	Subfamily	Species	
1	Formicinae	Camponotus mendax(Forel)	
2	Formicinae	Camponotus augusticollis(Jerdon)	
3	Formicinae	Anoplolepis gracilipes(Smith)	
4	Formicinae	Oecophylla smaragdina (Fabricius)	
5	Formicinae	Paratrechina longicornisLatreille	
6	Myrmicinae	Solenopsis geminata (Fabricius)	
7	Myrmicinae	Myrmicaria brunnea(Saunders)	
8	Myrmicinae	Crematogaster sp.	
9	Ponerinae	Odontomachus haematodus (Linnaeus)	

Table: 4 I	Table: 4 List of identified specimens from Rubber		
SL.No	Subfamily	Species	
1	Formicinae	Camponotus augusticollis(Jerdon)	
2	Formicinae	Camponotus variegates somnificus(Forel)	
3	Formicinae	Camponotussp.1	
4	Formicinae	Camponotussp.2	
5	Formicinae	Camponotussp.3	
6	Formicinae	Camponotussp.4	
7	Myrmicinae	Myrmicaria brunnea (Saunders)	
8	Pseudomyrmecinae	Tetraponera allaborans(Walker)	
9	Ponerinae	Odontomachus haematodus (Linnaeus)	
10	Ponerinae	Diacamma ceylonese (Emery)	

Table: 5 List of identified specimens from Brinjal		
SL.No	Subfamily	Species
1	Myrmicinae	Myrmicaria brunnea (Saunders)
2	Formicinae	Oecophylla smaragdina (Fabricius)
3	Formicinae	Camponotus sp.1

Table: 6 List of identified specimens from Pea		
SL.No	Subfamily	Species
1	Formicinae	Camponotus parius (Emery)
2	Formicinae	Camponotus compressus (Fabricius)
3	Formicinae	Anoplolepis gracilipes (Smith)
4	Myrmicinae	Myrmicaria brunnea (Saunders)
5	Myrmicinae	Pheidole sharpi(Forel)

Table: 7 List of identified specimens from Ladies finger		
SL.No	Subfamily	Species
1	Myrmicinae	Crematogaster sp.
2	Formicinae	Camponotus augusticollis (Jerdon)

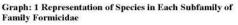
Table: 8 List of identified specimens from Coconut		
SL.No	Subfamily	Species
1	Formicinae	Oecophylla smaragdina (Fabricius)
2	Formicinae	Camponotus parius (Emery)
3	Formicinae	Camponotus compressus (Fabricius)
4	Formicinae	Camponotus mendax (Forel)
5	Formicinae	Camponotus mitis (Smith)
6	Formicinae	Camponotus sp.5
7	Formicinae	Camponotus sp.6
8	Formicinae	Anoplolepis gracilipes (Smith)
9	Formicinae	Paratrechina longicornis Latreille
10	Myrmicinae	Pheidologeton diversus (Jerdon)
11	Myrmicinae	Pheidologeton affinis (Jerdon)
12	Myrmicinae	Pheidole sharpi Forel
13	Myrmicinae	Myrmicaria brunnea (Saunders)
14	Ponerinae	Diacamma scalpratum (Smith)

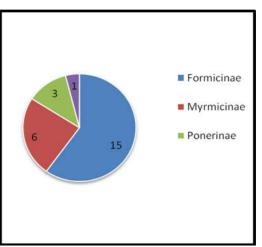
DISCUSSION

Ants play an important role within the terrestrial ecosystems because they have numerous interactions with different plant species, including seed dispersers, leaf- and seed- predators, and in some cases, as pollinators [11, 12]

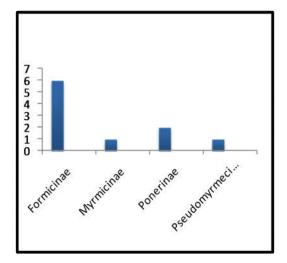
In the present study area total 25 ant species with 12 genera from four subfamilies were reported (Graph: 1). The distribution of species in the different subfamilies showed a dominance of Formicinae with 4 genus (15 species- *Camponotus augusticollis* (Jerdon), *Camponotus compressus* (Fabricius), *Camponotus mendax* (Forel), *Camponotus mitis* (Smith), *Camponotus parius* (Emery), *Camponotus variegatus somnificus* (Forel), *Camponotus* sp.1, *Camponotus* sp.2, *Camponotus* sp.3, *Camponotus* sp.4, *Camponotus* sp.5, *Camponotus* sp.6, *Anoplolepis gracilipes* (Smith), *Oecophylla smaragdina* (Fabricius) and *Paratrechina longicornis* (Latreille) followed by Myrmicinae with 5 genera (6 species- *Pheidologeton diversus* (Jerdon), *Pheidologeton affinis* (Jerdon), *Pheidole sharpi* (Forel), *Crematogaster* sp., *Myrmicaria brunnea* (Saunders) and *Solenopsis geminata* (Fabricius)), Ponerinae with 2 genera (3 species- *Odontomachus haematodus* (Linnaeus), *Diacamma ceylonese* (Emery) and *Diacamma scalpratum* (Smith)) and Pseudomyrmecinae with least species (*Tetraponera allaborans* (Walker)). The genus *Camponotus* (Mayr) was the most abundant genera with 12 species. The genus *Pheidologeton* (Mayr) and *Diacamma* (Jerdon) occupies equal distribution.

Out of the different habitat/ plantation surveyed the coconut plantation was the most species diverse region (14 species, Graph: 7), followed by Rubber (10 species, Graph: 3), Banana (9 species, Graph: 2), Pea (5 species, Graph: 5), Brinjal (3 species, Graph: 4) and ladies Finger (2 species, Graph: 6). A comparison between the number of species present in each habitat is represented in Graph 8.

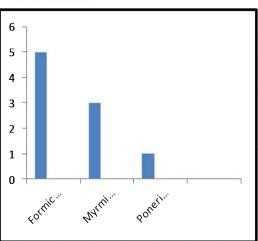




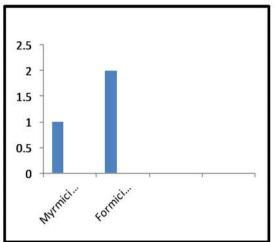
Graph 3 – Representation of Genus of Family Formicidae in Rubber Plantation



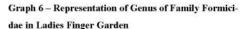
Graph 2 – Representation of Genus of Family Formicidae in Banana Plantation

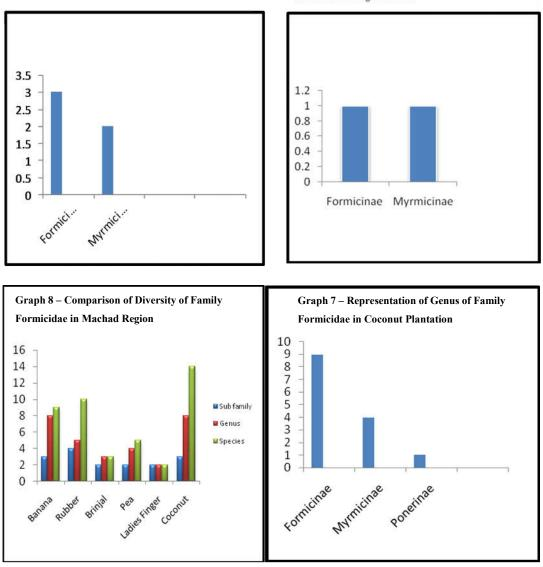


Graph 4 – Representation of Genus of Family Formicidae in Brinjal Garden



Graph 5 – Representation of Genus of Family Formicidae in Pea Garden





CONCLUSION

Ants are important components of ecosystems; their biodiversity is incredibly high and these organisms are highly responsive to human impact, which obviously reduces its richness [14]. In ant communities, heterogeneity and resource availability have been reported as important processes to maintain species richness [15, 16]. Low diversity of ants was observed in annual crops.

Out of the six habitats studied, the genus *Camponotus* (Mayr) was the most diverse group in the. A total of 12 genus under three subfamilies were collected. Of the four subfamilies reported, Formicinae was the most diverse with 15 species; subfamily Myrmicinae with six species. The subfamily Pseudomyrmecinae was the lease diverse group. Three species were collected under the subfamily Ponerinae. From the present study it can be concluded that diversity of ants is different in these six habitats in terms of species diversity. The numbers of certain ant species in certain habitat were considerably increased because they get ideal conditions over their as nesting sites, food availability, open grounds for foraging etc. Detailed studies of disturbed habitats are needed according to extent species abundance, composition, physicochemical properties of soil, climatic factors, exotic flora and fauna.

ACKNOWLEDGEMENT

We wish to extend our gratitude to Dr. Sister. Jincy Maria, Principal, Vimala College Thrissur, Dr. Kezia Kuruvila, Head of the Department of Zoology, Vimala College, Thrissur and all other teachers of the Department of Zoology for their concern and encouragement.

REFERENCES

- 1. www.antweb.org (last accessed on 29.09-2015)
- 2. Schultz, T.R. (2000). In search of ant ancestors. *Proceedings of the National Academy of Sciences* 97(26): 14028-14029.
- 3. Gadakar, R., Chandrasekara, K. And Bhatt, D.M. (1993). Ant species richness and diversity in some selected localities in Western Ghats, India *Hexapoda*, 5(2):79-94.
- 4. Vinodhini , J., Karathikeyan, L. A. M, Malsikozhundan, B., Janarthanan S. and Suresh, P. (2003). Ants of Alagar hills, Madurai, tamilnadu. *Insect environment* 9 (4): 55-156.
- 5. Schonberg, L. A., Longino, J. T., Nadkarni, N. M. and Yanoviak, S.P. (2004) arboreal ant species richness in primary forest, secondary forest and pasture habitats of a tropical Montane Landscape. *Biotropica*, 36(3): 402-409.
- 6. Stacy M. (2006). Philpottlandlnge armbrecht, biodiversity in tropical agroforests and the ecological role of ants and ant diversity in predatory function. *Ecological Entomology* 31: 369-377.
- 7. Sabu, T. K., Vinesh, P. J. and Vinod, K.V. (2008) Diversity of forest litter-inhabiting ants along elevation in the Wayanad region of the Western Ghats. *Journal of Insect Science*, 8: 69.
- 8. Crist, T.O. (2009) Biodiversity, species interactions, and functional roles of ants (Hymenoptera: Formicidae) in fragmented landscapes: a review. *Myrmecological News*, 12: 3-13.
- 9. Bolton, B. (1994). Identification guide to the ant genera of the world. Cambridge, Mass.: Harvard University Press, 222 pp.
- 10. Hölldobler, B., Wilson, E.O. (1990). The ants. Harvard Uni-versity Press, Cambridge, MA, 732 pp.
- 11. Bingham, C.T. (1903). The fauna of British India, including Ceylon and Burma. Hymenoptera 2. Ants and cuckoowasps. London: Taylor & Francis. Chapman, J. W.; Capco, S. R. 1951. Check list of the ants (Hymenoptera: Formicidae) of Asia. Monogr. Inst. Sci. Technol. Manila 1: 1-327.
- 12. Vázquez, B.M. (1998): Hormigas (Hymenoptera: Formicidae) colectadas en necrotrampas, en tres localidades de Jalisco, México. Tesis de Licenciatura, centro universitario de Ciencias Biológicas y Agropecuarias, Universidad de Guadalajara. Zapopan, Jalisco
- 13. Hernández, C.O. (2005): Polinización y Hormigas. Cambridge University Press.
- 14. Folgarait, P.J. (1998). Ant biodiversity and its relationship to ecosystem functioning: a review. *Biodiversity Conservation*, 7:1221-1244.
- 15. Ribas, C.R. & Schoereder, J.H. (2007). Ant communities, environmental characteristics and their implications for conservation in the Brazilian Pantanal. Biodiversity and Conservation 16: 1511–1520.
- 16. Ribas, C.R, Schoereder, J.H., Pic, M. & Soares, S.M. (2003). Tree heterogeneity, resource availability, and larger scale processes regulating arboreal ant species richness. Austral Ecology 28: 305–314.

CITATION OF THIS ARTICLE

Nayana P, Presty J, Baaby Job & P. Lakshmi Devi M Comparison of Ant (Hymenoptera: Formicidae) Diversity in Different Habitats of Machad Region of Thrissur. Bull. Env. Pharmacol. Life Sci., Vol 5 [2] January 2016: 28-33