## Bulletin of Environment, Pharmacology and Life Sciences

Bull. Env. Pharmacol. Life Sci., Vol 9[11] October 2020: 67-76 ©2020 Academy for Environment and Life Sciences, India Online ISSN 2277-1808 Journal's URL:http://www.bepls.com

CODEN: BEPLAD Global Impact Factor 0.876

Universal Impact Factor 0.9804

NAAS Rating 4.95

# **ORIGINAL ARTICLE**



OPEN ACCESS

# Seed Physiological and Biochemical parameters of Cotton as influenced by Different Packaging materials and storage conditions

Meena, M. K.\* 1 and Chetti, M. B. 2 and Nawalagatti, C.M.3

\*1. Department of Crop Physiology, University of Agricultural Sciences, Raichur-584104

2. Assistant Director General (HRD), ICAR, Pusa Campus, New Delhi-110012

3. Professor, Dept. of Crop Physiology
University of Agricultural Sciences, Dharwad-580 005

E-mail: meenam4565@gmail.com

#### **ABSTRACT**

A lab experiment was carried out to study that seed physiological and biochemical parameters of cotton as influenced by different packaging materials and storage conditions. cotton seeds were stored in different packaging materials viz., cloth bags and aluminium bags and vacuum packed bags stored at room temperature (25 ± 2 $^{\circ}$  C) and cold storage (4 ± 1 $^{\circ}$  C) for a period of 18 months. The treatments having six combinations and consisting of different containers viz., cloth bags, aluminium bags and vacuum packed bags were replicated four times in both cold and ambient storage conditions in completely randomized design. The results of the study revealed that the least fluctuations in all seed biochemical parameters viz., oil content and enzyme activity such as  $\alpha$ -amylase, lipase and protease and seed physiological parameters such as mineral content (Cu, Mn, Zn and Mn), moisture content and electrical conductivity values were recorded in vacuum packed seeds than cloth, aluminium bags for cotton seeds stored under cold storage compared to room temperature throughout the storage period. Among the containers, the seeds stored in vacuum packed bags maintained the seed biochemical and seed physiological parameters with least deterioration compared to seeds stored in cloth bags and aluminium bags.

Keywords: Moisture content, electrical conductivity, mineral content, biochemical parameters, oil content, Cotton , vacuum packaging and cold storage.

Received 23.08.2020 Revised 21.09.2020 Accepted 19.10.2020

## INTRODUCTION

In the chain of seed production, storage of seeds assumes a greater importance as the "Seed saved is seed produced" an old adage holds good even today. Seed is the foundation of agriculture for enhancing crop production. But the availability of quality seed is the main constraint to crop production in developing country like India. The use of quality seed can contribute significantly to increased grain yield as well as to increased availability of every day's food intake. Seed viability is a major factor in crop establishment and subsequent productivity in many parts of the world. Losses in seed quality occur during field weathering, harvesting and storage. Seeds get damaged if they are exposed to high temperature and high humidity. In agriculture; seed is a vehicle to deliver almost all agro-based technological innovations so that the farmers can exploit the genetic potential of new varieties. The availability, access and use of seeds of adaptable varieties are, therefore, the major determinants to attain the efficiency and productivity of other packages like irrigation, fertilizers and pesticides. This is one of the vital keys to increase crop production, enhance food security and alleviate rural poverty in the developing countries. In storage, the viability and vigour of the seeds not only vary from genera to genera and variety to variety, but it is also regulated by many physico-chemical factors like moisture content, atmospheric relative humidity, temperature, initial seed quality, physical and chemical composition of seed, gaseous exchange, storage structure, packaging materials etc., [15]. To combat these factors effectively, storing seeds in vapour proof containers like polythene bag, aluminium foils, tins or any sealed containers is found to be more useful in maintaining the desired quality of seeds for longer period [23], unlike those stored in moisture pervious containers like cloth bag and cloth bag [59].

Indian cotton industry is considered as the centre of finest textiles industry in the world. The total area under this crop in the world is 101.71 m ha and the productivity is 680 kg per ha [3]. India has a pride of place in the global cotton scenario with the highest cotton growing area of 111.42 lakh ha with a total production of 3339.10 lakh bales of (170 kg) and productivity of 599 kg per ha [3]. In Karnataka, the area under cotton cultivation is 5.47 lakh ha with a production of 10.00 lakh bales and an average productivity of 392 kg lint per ha [4]. In spite of larger area under the crop, the yield of cotton per hectare is considerably low both at state and national levels, due to several factors *viz.*, use of low quality seeds, larger cotton area under rainfed situation, pest and disease incidence *etc.* Among these non availability of high quality seeds in adequate quantity seems to be the major factor which contributes for enhanced cotton yield in our country.

In cotton, upon storage, many enzymatic changes, oxidation and respiration occur. If the viability and vigor is not maintained properly during storage period, it will be difficult to sell it as a seed material for the next season. Post harvest storage life of cotton largely depends on the genotypes, treatment, packaging material and storage conditions. In storage, viability and vigour of the seeds is regulated by many physico-chemical factors as the seed is hygroscopic in nature, seed quality is affected by variation in moisture content, relative humidity and temperature[7]. To combat these factors, it is better to store the seeds in moisture vapour proof containers like polythene bag, aluminium foil, tin or any sealed container to maintain the quality for longer period. Research concerning these aspects is very meagre. Keeping these aspects in the view and considering their importance in maintaining viability for longer period the present investigation was carried out.

## **MATERIAL AND METHODS**

A storage experiment was carried out for a period of 18 months at Department of Crop Physiology, University of Agricultural Sciences, Dharwad. Freshly harvested cotton seeds (Sahana) were dried under sun and stored under different storage conditions and containers. The temperature maintained in the cold storage was around (4 °C ± 1°C) and relative humidity was 85 to 90 per cent throughout the storage period while, for ambient storage, bags were stored in the laboratory at room temperature (25  $\pm$  2  $^{\circ}$ C). Cotton seeds were packed in 10 g in vacuum packed bags (The machine used for vacuum packaging of different seeds was OLPACK 501/V manufactured by INTERPRISE-BRUSSELS S.A., BRUXTAINER DIVISION, Belgium) and & aluminium bags while 500 g into cloth bags. After packaging of all the seeds in different containers, 50 % bags were stored properly in the iron racks without stacking so that all the bags were uniformly exposed to the particular treatment condition; while 50 % bags were stored under cold storage. The treatments having six combinations and consisting of different containers viz., cloth bags, aluminium bags and vacuum packed bags were replicated four times in both cold and ambient storage conditions in completely randomized design. The observations on various seed physiological parameters viz., electrical conductivity [47], and the per cent moisture were obtained by using MB 45 Halogen Moisture Analyzer from Ohaus, USA, while estimation of mineral content i.e. Copper (Cu), Zinc (Zn), Iron (Fe) and Manganese (Mn) contents in seed were estimated using Atomic Absorption Spectrophotometer (AAS-4141, Electronic Corporation of India Ltd.) and determination of all the biochemical parameters i.e.  $\alpha$ -amylase activity, lipase enzyme activity, protease enzyme activity and oil content was estimated by methods devised by [8], [28], and [48], [51] respectively at bimonthly interval upto 18 months. The analysis and interpretation of the experimental data was done as suggested by [46], with level of significance used as P = 0.01

# RESULTS AND DISCUSSION Influence on seed physiological parameters Moisture content (%)

The moisture content (%) of cotton seeds presented in Table 1 indicated significant differences between the treatments at all the stages of storage upto 18 months except at the initial stages (i.e., 0 months). In general, these was no change in the moisture content of vacuum packed as well as aluminium packed seeds during storage for 18 months however there was a slight decline in the moisture content with progress in the storage time. More fluctuations were seen in the moisture content of cotton seeds stored in cloth bags, irrespective of storage at room temperature or cold storage throughout the storage period. All through the 18 months of storage, the maximum moisture content (12.00 %) was observed in cloth bags at cold storage followed by cloth bags at room temperature (9.91 %). Lower moisture content (8.26 and 8.25 %) was observed in aluminium packed seeds followed by vacuum packed seeds (8.24 and 8.23

%) at cold storage and room temperature, respectively. Polythene containers at cold storage recorded higher values of moisture content at all the stages of storage even upto 18 months as compared to containers stored at room temperature. These results are in agreement with the findings of [14], in shelled peanuts, [38] in wheat, [56] in groundnut kernels, [47], [13]& [52], in chilli powder, [54] in whole chilli and [34] in soybean storability for longer period.

# Electrical conductivity (dSm-1)

The electrical conductivity (dSm<sup>-1</sup>) of cotton seeds differed significantly between the treatments at all the stages of storage period (Table 2). The increase in electrical conductivity of vacuum packed seeds was much lesser and slower than in aluminium packed seeds at all the stages of storage. At 18 months of storage, seeds stored in vacuum packed bags recorded significantly lower values of electrical conductivity (0.545 and 0.548 d Sm<sup>-1</sup>) at cold storage and room temperature as compared to aluminium bags (0.635 and 0.665 d Sm<sup>-1</sup>) while, maximum values of electrical conductivity (0.692 and 0.728 d Sm<sup>-1</sup>) was recorded in cloth bags, respectively. It is clear from the results that the vacuum packed seeds could maintain lower electrical conductivity as compared to aluminium bags followed by cloth bags during the storage period. The values of electrical conductivity in aluminium packed seeds at room temperature were onpar with cloth bag seeds stored at cold storage throughout the storage period. The values of electrical conductivity, in all the containers stored at cold storage shown lesser than those stored at room temperature during the storage period. Similar results were obtained by [50] in rice , [43] in brinjal seeds, [41] in groundnut, [62] in soybean, [40] in sunflower, [53] in chilli and [6] in maize seeds.

## Mineral's content

Copper content (Cu, ppm)

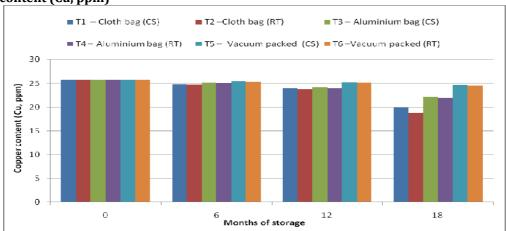


Fig. 1. Influence of packaging and storage conditions on copper content (Cu, ppm) at different time intervals of storage in cotton seeds

Copper content (ppm) of cotton seeds differed significantly between treatments and there was a gradual decline with progress in storage period (Fig.,1). The decline in copper content of vacuum packed seeds was minimum compared to aluminium bags followed by cloth bags throughout the storage period stored either under room temperature or cold storage. The copper content of vacuum packed did not differ significantly among themselves when at stored cold storage or room temperature but cloth bag and aluminium bag seeds differed significantly with each other from 10 months onwards and until upto 18 months of storage. At 18 months of storage, maximum reduction in copper content (from 14.07 to 13.88 ppm) was recorded in cloth bag seeds followed by aluminium bag seeds (from 15.18 to 14.83 ppm) and minimum reduction was found in vacuum packed seeds (from18.70 to 18.64 ppm) when kept under either cold storage or room temperature.

# Iron content (Fe, ppm)

The data related to the iron content (ppm) of cotton seeds differed significantly between treatments recorded with progress in storage period (Fig.,2). The iron content of vacuum packed seeds did not differ significantly among themselves stored when cold storage or room temperature but cloth bags seeds and aluminium bag seeds differed significantly with each other upto 18 months of storage. At the end of storage i.e., 18 months, the maximum reduction in iron content (from 39.93 to 38.60 ppm) was recorded in cloth bag seeds followed by aluminium bag seeds from (44.33 to 42.67 ppm) and minimum reduction was found in vacuum packed seeds (from 49.35 to 49.23 ppm). When kept under cold storage or room temperature. The reduction in shoot length of vacuum packed seed was almost nil and maintained higher iron content throughout the storage period over all other treatments. The iron content of vacuum packed

seeds kept under cold storage was onpar with seeds stored at room temperature throughout the storage period.

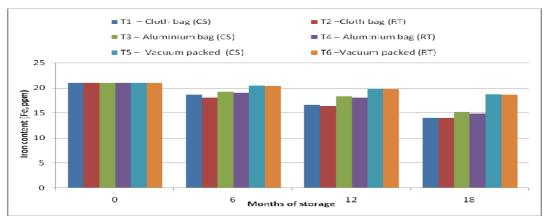


Fig. 2. Influence of packaging and storage conditions on iron content (Fe, ppm) at different time intervals of storage in cotton seeds

Fig. 3. Influence of packaging and storage conditions on zinc content (Zn, ppm) at different time intervals of storage in cotton seeds

6 Months of storage

Zinc content (ppm) of cotton seeds differed significantly between the treatments and reduced from 4 months onwards until upto 18 months of storage in cloth bag seeds (Fig.3). At the end of storage periods, the vacuum packed bag seeds recorded significantly higher values of zinc content (39.52 and 39.50 ppm) when kept at cold storage and room temperature compared to aluminium bags (36.37 and 36.16 ppm) as well as cloth bags (35.27 and 34.86 ppm), respectively. It is clear from the results that the vacuum packed seeds could maintain higher zinc content compared to aluminium bag seeds followed by cloth bag seeds throughout the storage period.

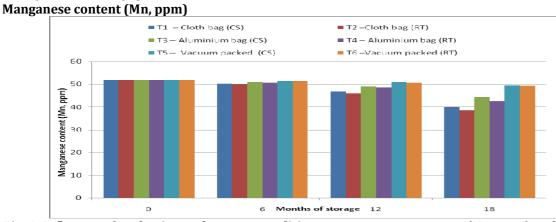


Fig. 4. Influence of packaging and storage conditions on manganese content (Mn, ppm) at different time intervals of storage in cotton seeds

The data on manganese content (ppm) of cotton seeds as influenced by different packaging materials and storage condition significantly differences among the treatment during storage (Fig. 4). By the end of 18 months of storage, the maximum reduction in manganese content (from 19.93 to 18.80 ppm) was recorded in cloth bags followed by aluminium bag seeds (from 22.13 to 21.92 ppm) and minimum reduction was found in vacuum packed seeds (from 24.65 to 24.58 ppm) when kept either under cold storage or room temperature.

It is clear from the above results for all the mineral's content that the seeds stored in cloth bags under cold storage were on par with the aluminium bags stored under cold storage similarly the cloth bags stored at room temperature was also on par with aluminium bags stored at room temperature. The vacuum packed seeds could maintain higher mineral's content values throughout the storage period. The vacuum packed seeds could maintain higher manganese content values throughout the storage period. Mineral elements like zinc, copper, iron and manganese are very crucial for plant growth and human health, and play a key role in various physiological and biochemical processes. Results pertaining to mineral contents during study including copper, iron, zinc and manganese of soybean seeds showed gradual decrease with an advancement of storage period at all the stages of storage. Among the containers, the decrease in mineral content was very less in vacuum packed bags compared to aluminium, and cloth bags throughout the storage period under both ambient and cold storage. Variation in the mineral contents between the packaging materials could be attributed to redistribution of mineral elements in seeds and possible microbial contamination [10]. In the aluminium bags mineral content values were higher than cloth bags, but it was lower than vacuum packed bags. Same results were obtained by [20] in groundnut, [21] in melon seeds, [5] in white yam[17] in cocoyam chips, [37], [45] in chilli and [64] in green beans.

Higher reduction of iron content in aluminium and cloth bags may be attributed to its sensitivity to temperature. [29] reported that copper, iron, zinc and manganese contents in both conventional and vacuum packed bags were affected significantly and decreased with an increased storage period of 10 months. At 18 months of storage, vacuum packed bags recorded significantly higher values of copper, iron, zinc and manganese compared to aluminium, while significantly lower values were found in cloth bags stored under both ambient and cold storage. Similarly, [5] also reported a decrease in Zn, Cu and Fe of cocoyam and white yam stored for six months. Higher mineral contents during cold storage compared to ambient storage could be attributed due to lower internal physiological and biochemical processes in the seed there by prolonging the shelf life of seeds during storage. Higher micronutrients in vacuum packed bags compared to cloth bags, may be due to decrease in ash content [29]. Similar findings were also reported in shelled melon seeds [21], in millet seeds [20], in cocoyam chips.

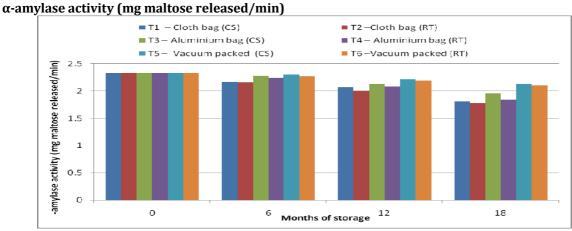


Fig. 5. Influence of packaging and storage conditions on  $\alpha$ -amylase activity (mg maltose released/min) at different time intervals of storage in cotton seeds

 $\alpha$ -amylase activity (mg maltose released/min) of cotton seeds differed significantly between treatments and there was a gradual decline with progress in storage period (Fig., 5). The decline in  $\alpha$ -amylase activity of vacuum packed seeds was minimum as compared to aluminium bag seeds followed by cloth bag seeds throughout the storage period stored under room temperature or cold storage. At the end of storage i.e., 18 months the maximum reduction in  $\alpha$ -amylase activity from 1.81 to 1.78 mg maltose released/min was recorded in cloth bag seeds followed by aluminium bag seeds (from 1.96 to 1.84 mg maltose released/min) and minimum reduction was found in vacuum packed seeds (from 2.14 to 2.12 mg maltose released/min) kept either under cold storage or room temperature. The  $\alpha$ -amylase activity values of aluminium packed seeds superior over cloth bag seeds. The  $\alpha$ -amylase activity values of vacuum packed

seeds kept under cold storage was with the seeds stored at room temperature throughout the storage period. Similar observations were also reported in wheat seeds [11] and in naturally aged gram, chickpea and wheat seeds [2], and in mustard [60].

Lipase activity (meq. free fatty acid /min/g)

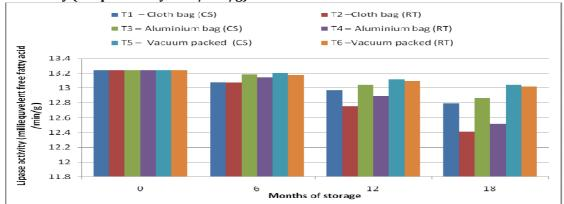


Fig. 6. Influence of packaging and storage conditions on lipase activity (milliequvelent free fatty acid /min/g) at different time intervals of storage in cotton seeds

Lipase activity (meq. free fatty acid /min/g) of cotton seeds differed significantly between treatments and there was gradual decline with an advancement in storage period (Fig.,6). The reduction was greater in cloth bag as well as aluminium packed seeds from the early stage to upto 18 months of storage, stored under room temperature. At the end of storage periods, i.e., 18 months vacuum packed seeds stored under cold storage and room temperature recorded significantly higher values of lipase activity (13.04 and 13.02 meq. free fatty acid /min/g) compared to aluminium bags (12.86 and 12.52 meq. free fatty acid /min/g) as well as cloth bags (12.79and 12.41 meq. free fatty acid /min/g), respectively. It is clear from the results that the vacuum packed seeds could maintain higher lipase activity compared to aluminium bags followed by cloth bags throughout the storage period. Our results are in good agreement with results of [15] and [12], [33] in wheat and [18] in cucurbitaceous seeds.

Protease activity (mg amino acid released /min/ml)

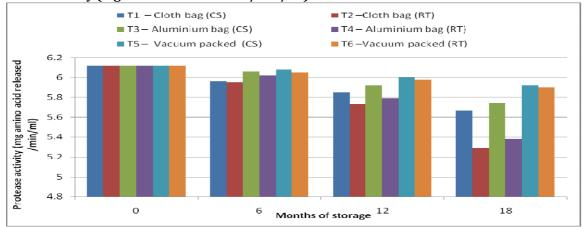


Fig. 7. Influence of packaging and storage conditions on protease activity (mg amino acid released /min/ml) at different time intervals of storage in cotton seeds

Protease activity (mg amino acid released /min/ml) of cotton seeds differed significantly between treatments during storage period (Fig.,7). The decline in protease activity of vacuum packed seeds was very minimum and a slow decline with an advancement in storage period. While, cloth bags as well as aluminium bag seeds was found to reduce great from the initial stage to 18 months of storage under room temperature. At the end of storage period, vacuum packed seeds recorded significantly higher protease activity (5.92 and 5.90 mg amino acid released /min/ml) kept at cold storage or room temperature compared to aluminium bags (5.74 and 5.38 mg amino acid released /min/ml) as well as cloth bags (5.67 and 5.29 mg amino acid released /min/ml), respectively. It is clear from the results that the vacuum packed seeds could maintain higher protease activity compared to aluminium bags followed by cloth bags throughout the storage period. Similar results were observed by [11] in wheat, [61] in radish, [44] in

sunflower. Same results of lipase activity were also observed in germinated seeds of castorbean [42],[57] in bajara & sorghum and the African bean [19].

Loss of viability of seeds has been correlated to enzymatic activity. [1] reported that the activity of respiratory and associated enzymes viz, peroxidase, glutamic acid oxidase and catalase, activity of hydrolytic enzymes viz,  $\alpha$ -amylase, lipase and proteases are associated with the degradation of organelles membranes, nucleoproteins, etc. In crop seeds, the development of amylase activity constitutes an important event in germination. During germination of seeds, a massive breakdown of the reserve substances begin with the help of amylolytic, proteolytic and lipolytic enzymes and the products are transported to the growing seedlings for their development. The remaining small amounts of protein represents enzymes concerned with metabolic processes during seed development and germination [35]. Among the storage conditions, ambient storage recorded higher enzyme activities compared to cold storage. This may be due to higher temperature and higher metabolic activity under ambient storage. These findings are in agreement with those of [63], [24] in castor, [31] in bush bean, and [58] in wheat, [25] in sorghum and [39] in quinoa, [31] in oat seeds, [24] and [55] in mungbean.

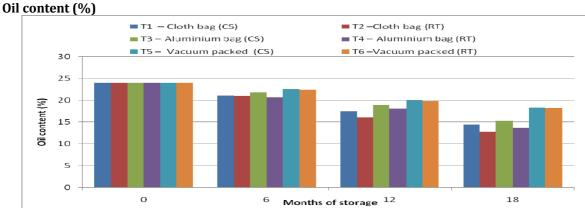


Fig. 8. Influence of packaging and storage conditions on oil content (%) at different time intervals of storage in cotton seeds

The oil content (%) of cotton seeds showed significant differences between treatments (Fig. 8). The reduction in oil content was observed from 6 months onwards and until upto 18 months of storage in cloth bag seeds at room temperature. Significantly higher values of oil content (18.3 and 18.2 %) when kept at cold storage and room temperature compared to aluminium bags (15.3 and 13.7 %) as well as cloth bags (14.5 and 12.8 %), respectively. It is clear from the results that the vacuum packed seeds could maintained higher oil content compared to aluminium bags followed by cloth bags throughout the storage period. In oil seed crops, such as cotton, auto-oxidation of lipids and increase of free fatty acids during storage period are the main reasons for rapid deterioration of the oilseeds. [32]reported that storage condition of oil seeds before industrial extraction might influence the quality of the crude oil. Similarly, [39]also showed that storage time and storage temperature had significant effect on free fatty acid content in Quinoa (*Chenopedium quinoa*) seed oil. Different longevity of seed storage as well as storage conditions exerts significant influence on oil content. Similar results were also noticed by [49] in groundnut, [9]& [30]in soybean.

Table 1. Influence of packaging and storage conditions on moisture content (MC, %) at different time intervals of storage in cotton seeds

intervals of storage in cotton seeds											
Treatments	Storage period (months)										
	0	2	4	6	8	10	12	14	16	18	
T <sub>1</sub> - Cloth bag (CS)	8.30	12.03	12.08	12.05	12.10	12.09	12.07	12.03	12.01	12.00	
T <sub>2</sub> -Cloth bag (RT)	8.30	10.24	10.22	10.09	10.07	10.92	10.88	10.68	9.95	9.91	
T <sub>3</sub> -Aluminium bag (CS)	8.30	8.73	8.71	8.63	8.59	8.51	8.50	8.40	8.27	8.26	
T <sub>4</sub> -Aluminium bag (RT)	8.30	8.56	8.69	8.59	8.46	8.40	8.31	8.28	8.26	8.25	
T <sub>5</sub> - Vacuum packed (CS)	8.30	8.35	8.36	8.37	8.35	8.34	8.32	8.27	8.26	8.24	
T <sub>6</sub> -Vacuum packed (RT)	8.30	8.32	8.34	8.31	8.30	8.29	8.28	8.26	8.25	8.23	
S.Em (±)	0.15	0.11	0.08	0.03	0.04	0.03	0.02	0.03	0.01	0.04	
C. D. (1%)	NS	0.33	0.23	0.08	0.12	0.08	0.06	0.09	0.03	0.11	

NS = Non significant

CS = Cold storage

RT = Room temperature

#### Meena et al

Table 2. Influence of packaging and storage conditions on electrical conductivity (EC, dSm<sup>-1</sup>) at different time intervals of storage in cotton seeds

Treatments	Storage period (months)									
	0	2	4	6	8	10	12	14	16	18
T <sub>1</sub> - Cloth bag (CS)	0.519	0.522	0.529	0.538	0.550	0.568	0.584	0.614	0.649	0.692
T <sub>2</sub> -Cloth bag (RT)	0.518	0.524	0.534	0.553	0.561	0.589	0.616	0.635	0.695	0.728
T <sub>3</sub> - Aluminium bag (CS)	0.518	0.516	0.527	0.530	0.539	0.553	0.572	0.586	0.608	0.635
T <sub>4</sub> - Aluminium bag (RT)	0.518	0.526	0.532	0.538	0.548	0.565	0.584	0.598	0.625	0.665
T <sub>5</sub> - Vacuum packed (CS)	0.518	0.519	0.522	0.524	0.528	0.531	0.534	0.537	0.540	0.545
T <sub>6</sub> -Vacuum packed (RT)	0.518	0.520	0.523	0.526	0.530	0.533	0.536	0.539	0.543	0.548
S.Em (±)	0.001	0.002	0.001	0.001	0.001	0.001	0.0016	0.001	0.002	0.001
C. D. (1%)	NS	NS	0.002	0.003	0.002	0.003	0.0048	0.003	0.005	0.003

NS = Non significant

CS = Cold storage

RT = Room temperature

#### CONCLUSION

Seed physiological and biochemical parameters deterioration is an inexorable and an irreversible process. The quality and viability of cotton seeds are subjected to variations during storage conditions and it has been found that the life span of seeds depends on moisture content of the seeds, relative humidity, temperature, light and oxygen content under which the seeds are stored. It has been found in the present study that it is possible to extend the shelf life of cotton seeds up to 18 months without deterioration in seed biochemical parameters viz., enzyme activity such as  $\alpha$ -amylase, lipase, protease and oil content and seed physiological parameters such as mineral content (Cu, Mn, Zn and Mn), moisture content and electrical conductivity by storing them under vacuum packaging. Since seed is an important input in agriculture which determines not only the production but also the productivity, it is essential to maintain the seed quality as well as seed vigor for better crop yield potential.

#### REFERENCES

- 1. Abdul-Baki, A.A. and Anderson, J. D., (1973), Vigour determination in soybean by multiple criteria. *Crop Sci.*, 13: 630-633
- 2. Agrawal, S.C. and Kharlukhi, R.K., (1987), Fungal pathogens detected on soybean seeds grown in different localities. *Seed Res.*, 17 (2): 208-210.
- 3. Anonymous, (2013), Area, production and productivity of crops. Http://Www. Rkmp. Co. In/crops-Stats/Statewise-Statistics/Karnataka.
- 4. Anonymous, (2014), Area, production and productivity of crops. Http://Www. Rkmp. Co. In/crops-Stats/Statewise-Statistics/ Karnataka
- 5. Alinnor, I.J. and Akalezi C.O., (2010), Proximate and mineral composition of *Discorea rotundata* (White yam) and *Colocasia esculentus* (white cocoyam). *Pakistan J. Nutrition*, 9 (10): 998 1001.
- 6. Asha, A. M., (2012), Effect of plant products and containers on storage potential of maize cv. Arjun. *M. Sc. (Agri) Thesis*, Univ. Agric. Sci., Dharwad, Karnataka.
- 7. Balasubramanyam, N., Baldevaraj and Indiramma, A. R., (1983), Packaging and storage quality of roasted and salted, spiced peanuts in flexible packages. *Perfectpac.*, 23(1): 5-11.
- 8. Bernfeld, P., (1955), *Amylase α and β. Methods in enzymology* 1. S. P. Colswick and N. O. K., (Eds). Academic Press Inc, New-York, pp. 149-154
- 9. Branimir Simic, Ruza Popovic, Aleksandra Sudaric, Vlatka Rozman, Irma Kalinovic and Jasenka Cosic, (2007), Influence of storage conditions on seed oil content of maize, soyabean and sunflower. *Agriculturae Conspectus Scientificus*. 72(3): 211-213.
- 10. Bognar, A., Bohling, H. and Fort, H., (1990), Nutrient retention in chilled foods. In: Gormley T. R. (Ed) *Chilled foods. Elsevier Applied Sci.*, London, pp. 305–336.
- 11. Chauhan, D. S., Deswal, D. P., Dahiyaand, O. S. and Punia, R. C., (2011), Changes in storage enzymes activities in natural and accelerated aged seed of wheat (*Triticum aestivum*). *Indian J. Agric. Sci.*, 81 (11): 1037–1040.
- 12. Chaitanya, K. S., Keshavkant, S. and Naithani, S. C., (2000), Changes in total protein and protease activity in dehydrating recalcitrant sal (*Shorea robusta*) seeds. *Silva Fennica*, 34 (1):71–77.
- 13. Deepa, G. T., Chetti, M. B., Mahadev, C., Khetagoudar and Gopal M. A., (2011), Influence of vacuum packaging on seed quality and mineral contents in chilli (*Capsicum annuum* L.). *J Food Sci Tech.*, DOI 10.1007/s13197-011-0241-3.
- 14. Delouche, J. C., Mathews, R. K. Dougherty, G. M. and Boyd, A. H., (1973), Storage of seeds in tropical regions. *Seed Sci. Technol.*, 1:671-700.
- 15. Doijode, S.D., (1996), Effect of packaging and fruit storage on seed viability, vigour and longevity in chilli (*Capsicum annuum* L.). *Vegetable Sci.*, 23: 36-41.
- 16. Dhaliwal, Y. S., Sekhon, K. S. and Nagi, H. P. S., (1991), Enzymatic activities and pheological properties of stored rice. *Cereal Chem.*, 68: 18–21.
- 17. Echendu, A. O., Obizoba, I. C., Ngwu, E. K. and Anyika, J. U., (2009), Chemical composition of groundbean based cocoyam, yam and plantain pottage dishes and roasted groundbean. *Pakistan J. Nutr.*, 8 (11): 1786–1790.

#### Meena et al

- 18. Eze, S.O., and Chilaka, F. C., (2010), Lipolytic activities in some species of germinating cucubitaceae: *Cucumeropsis manii naud, Colocynthis vulgaris* L. and *Cucubita moschata schrad. World J. Agric. Sci.*, 6 (6): 700-706.
- 19. Enujiugha V.N., Thani F.A., Sanni T.M., and Abigor R.D., (2004), Lipase activity in dormant seeds of the African oil bean (*Pentaclethra macrophylla* Benth). *Food Chem.*, 88: 405-410.
- 20. Fagbohun, E. D. and Faleye, O.S., (2012), The nutritional and mycoflora changes during storage of groundnut (*Arachis hypogea*). *Intl. J. Agron. Agric. Res.*, 2(6): 15-22.
- 21. Fagbohun, E. D. and Lawal, O. U., (2011), Effect of storage on nutrient composition and mycobiota of sundried soyabean. In: *African J. Food Sci.*, 5(8): 473-477.
- 22. Gurmithsingh and Harisingh, (1992), Maintenance of germinability of soybean (*Glycine max L.*) seeds. *Seed Res.*, 20:49-50.
- 23. Ghavidel, R.A. and Davoodi, M.G., (2011), Evaluation of changes in phytase, α-amylase and protease activities of some legume seeds during germination. *International Conference on Bioscience, Biochemistry and Bioinformatics IPCBEE* 5 (2011) *IACSIT Press, Singapore*
- 24. Govind, K.G. and Tumkur K.V., (1970), Acid protease from germinated sorghum. Eur. J. Biochem. 17: 4-12.
- 25. Gurmithsingh and Harisingh, (1992), Maintenance of germinability of soybean (*Glycine max L.*) seeds. *Seed Res.*, 20:49-50.
- 26. Huang, A.H.C., Wimer, I.T., and Y. Lin, (1983), Lipase in the lipid bodies of corn scutella during seedling growth. *Plant Physiol.*, 7: 460-466.
- 27. Jayaraman, J., (1981), Laboratory Manual in Biochemistry, Wiley Eastern Ltd. New Delhi, India, pp. 122-123.
- 28. Kayisoglu, S. and Demirci, M., (2006), Effect of storage time and condition on mineral contents of grape pekmez produced by vacuum and classical methods. *J. Tekirdag Agril Faculty*, 3(1): 1–7
- 29. Kandil, A. A., Sharief, A. E. and Sheteiwy, M. S. (2013), Effect of seed storage periods, conditions and materials on seed quality of some soybean cultivars. *Intl. J. Agric. Sci.*, 5(1): 339-346.
- 30. Liukkonen, K.H., Montfoort, A., and Laakso, S.V., (1992), Water–Induced lipid changes in oat processing. *J. Agric. Food Chem.*, 40 (1): 126-130.
- 31. Martini, S. and Anon, M.S., (2005), Storage of sunflower seed variation on the wax content of the oil. *European J. Lipid Sci. Technol.*, 107: 74-79.
- 32. Mohamed, G. M., (2011), Study on stability of wheat germ oil and lipase activity of wheat germ during periodical storage. *Agric. Biol. J. North America*, 2(1): 163-168.
- 33. Monira, U. S., Amin, M. H. A., Marin, M. and Mamun, M. A. A. (2012), Effect of containers on seed quality of storage soybean seed. *Bangladesh Res. Publ. J.*, 7(4): 421-427
- 34. Millerd, A. and Thomson, J., (1975), Storage pro-teins of legume seeds: Proteins of legume seeds: Potential for change. *CSIRO Div. of Plant Industry Genetics Report.* 3: 58-60.
- 35. Mostarin, T., Saha, S. R. and K. Khatun, (2012), Seed quality of bush bean as influenced by different storage containers and conditions. *J. Expt. Biosci.* 3(1): 83-88.
- 36. Mata, M.C., Mara, M.C.A., and Diez-Marque, C., (2003), Extending shelf-life and nutritive value of green beans (*Phaseolusvulgaris* L.), by controlled atmosphere storage. *Micronutrients Food Chem.*, 80: 317–322
- 37. Malekar, P. K., Mian, I. H., Bhuiyan, R. K., Akanda, A. M. and Reza, M. M., (2008), Effect of storage containers and time on seed quality of wheat. *Bangladesh J. Agric. Res.*, 33(3): 469-477
- 38. Neg, S.C. and Anderson A., (2005), Lipid oxidation in Quinoa (*Chenopodium quinoa*) as determinated through accelerated aging. *J. Environmental, Agric. Food Chem.*. 4 (4): 1010-1020.
- 39. Nataraj, K., Balakrishna, P., Ramegowda, Roopa, A.R. and Chandrashekar, U. S., (2011), Influence of storage containers and seed treatment chemicals on quality of new sunflower (*Helianthus annus*) hybrids during storage. *National Seed Congress*, January, 29-31, pp-267-280.
- 40. Narayanaswamy, S., (1993), Effect of provenance, pre-sowing treatment and storage on seed yield and quality in groundnut. *Ph.D. Thesis*, Univ. Agric. Sci., Bangalore
- 41. Ory, R.L., Angelo A.J. and Altschul A.M., (1962). The acid lipase of the castor bean properties and substrate specificity. *I. Lipid Res.*, 3: 99-105.
- 42. Padma, V. and Reddy, M.B., (2002). Storage of brinjal seed under ambient conditions at two moisture levels. *J. Res. ANGRAU*, 30 (2): 6-10.
- 43. Pallavi, M., Sudheer, S. K., Dangi, K. S and Reddy, A. V., (2003). Effect of seed ageing on physiological, biochemical and yield attributes in sunflower (*Helianthus annus* L.) cv. Morden. *Seed Res.*, 31(2): 161–168.
- 44. Perring, M. A., and Pearson, K., (1987). Redistribution of minerals in apple fruit during storage, the effect of storage atmosphere on calcium concentration. *J. Sci. Food Agric.*, 40: 37–42.
- 45. Panse, V. G. and Sukhatme, P. V., (1967). *Statistical Methods for Agricultural Workers*, Indian Council of Agricultural Research, New Delhi, pp. 167-174.
- 46. Presley, J. T., (1958). Relationship of protoplast permeability of cotton seed viability and predisposition of seedling disease. *Pl. Dis. Rep.*, **42**: 582.
- 47. Poulle, M. and Jones, B. L., (1988). A proteinases from germinated barley I. Purification and some physical properties of a 30-kD cystein-endoproteinase from green malt. *Pl. Physiol.*, 88: 1454-1460.
- 48. Ramamoorthy, K. and Karivaratharaju, T.V., (1986). Storability and biochemical compositions of ground seed as influenced by packaging and seed treatment. *Indian Agric.*, 30: 101-106.
- 49. Raikar, S. D., Vyakarnahal, B. S., Biradar, D. P., Deshpande, V. K. and Janagoudar, B. S., (2011). Effect of seed source, containers and seed treatment with chemical and biopesticide on storability of scented rice Cv. Mugad sugandha *Karnataka J. Agric. Sci.*, 24 (4): 448-454.

#### Meena et al

- 50. Randall, E. L., (1974). Improved method for fat and oil analysis by a new process of extraction. *J. Association of Official Analytical Chem.*, 57: 1165-1168.
- 51. Remya, J., (2007). Influence of vacuum packaging and long terms storage on quality in chilli. Powder, *M. Sc. (Agri) Thesis*, Univ. Agric. Sci., Dharwad, Karnataka (India).
- 52. Ravi Hunje, Vyakarnahal, B. S. and Channappagoudar, B. B., (2007). Influence of containers on storability of chilli seed. *Karnataka J. Agric. Sci.*, 20(3): 55-58..
- 53. Roshny, T. A., (2007). Influence of vacuum packaging and long term storage on quality in whole chilli. *M. Sc.* (*Agri*) *Thesis*, Univ. of Agric. Sci., Dharwad, Karnataka (India).
- 54. Rahman, M. M. K. and Rahman, G. M. M., (2007). Effect of container and length of storage on germination and seed-borne associated with mungbean seed. *Bangladesh I. Plant Path.*, 13(1-2): 13-16.
- 55. Rajendraprasad, S., Ujjnaiah, U.S., Sathyanarayana Reddy, A. and Jagadish, G.V., (1998). Effect of genotypes of groundnut kernels and containers on seed quality during storage. *Seed Tech. News*, 28 (4):35.
- 56. Rao, N. K. and Sastry, D. S. R., (2002). Vacuum storage and seed survival in pearl millet and sorghum. *Intl. Sorahum and Millets Newslett.*, 43: 20-22.
- 57. Rehman, Z. U. and Shah, W. H., (1999). Biochemical changes in wheat during storage at three temperatures. *Pla. Human Nutr.*, 54: 109-117.
- 58. Singh, K.K. and Dadlani, M., (2003). Effect of packaging on vigour and viability of soybean (*Glycine max* L.Merrill) seed during ambient storage. *Seed Res.*, 31 (1): 27-32.
- 59. Sana, N. K., Sarkar, B. C., Azad, M. A. K., Huque, M. E., Shaha, R. K., (2009). Enzyme activities and mobilization of nutrients in brassica (*brassica* spp.) and wheat (*Triticum aestivum* L.) seeds during germination. *J. Bio-Sci.*, 17: 101-106
- 60. Scialabba, A., Bellani, L. M. and Dell'Aquila, A., (2002). Effects of ageing on peroxidase activity and localization in radish (*Raphanus sativus* L.) seeds. *European I. Histoche.*, 46(4): 351–358.
- 61. Shanmugavel, S., Anuradha Varier and Malavika Dadlani, (1995). Physiological attributes associated with seed ageing in soybean (*Glycine max* (L.) Merrill) cultivars. *Seed Res.*, 23(2): 61-66
- 62. Sopanen, T. and Lauriere, C., (1989). Release and activity of bound-amylase in a germinating barley grain. *Plant Physiology*, 134: 678-684.
- 63. Zagory, D., and Kader, A.A., (1989). Quality maintenance in fresh fruits and vegetables by controlled atmospheres. *In J. J. Jen (Ed.), Quality factors of fruits and vegetables. Chemistry and Technology. Los Angeles: American Chemical Society*, pp.23-26.

## CITATION OF THIS ARTICLE

Meena, M. K. and Chetti, M. B. and Nawalagatti, C.M. Seed Physiological and Biochemical parameters of Cotton as influenced by Different Packaging materials and storage conditions. Bull. Env. Pharmacol. Life Sci., Vol 9[11] October 2020: 67-76